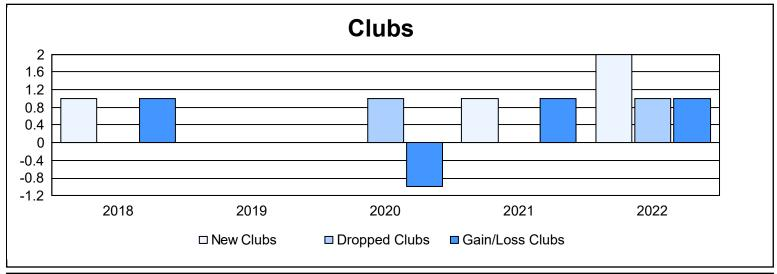
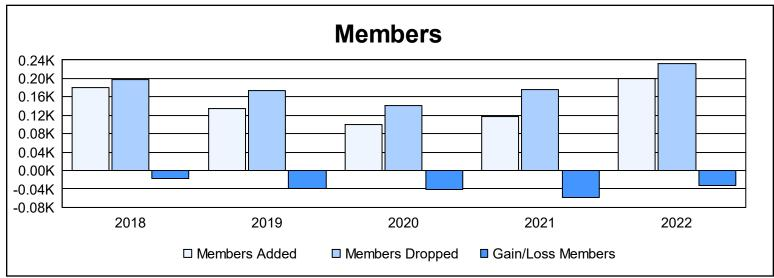
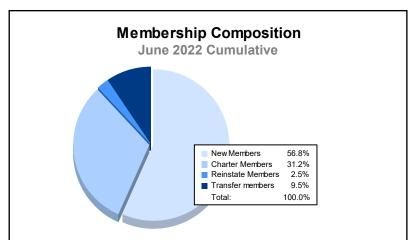
District 103 C

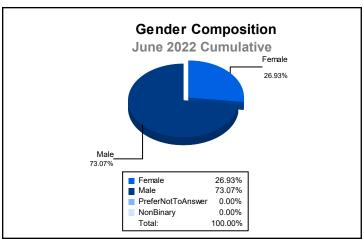
As of June 2022 Cumulative

Year	New Clubs	Dropped Clubs	Gain/ Loss Clubs	New Members	Charter Members	Reinstate Members	Transfer Members	Total Member Added	Total Members Dropped	Gain/ Loss Members
2017-2018	1	0	1	139	20	7	14	180	198	-18
2018-2019	0	0	0	114	0	5	15	134	174	-40
2019-2020	0	1	-1	86	0	1	12	99	141	-42
2020-2021	1	0	1	82	21	5	9	117	175	-58
2021-2022	2	1	1	113	62	5	19	199	232	-33
Average	1	0	0	107	21	5	14	146	184	-38









MBR0065 Page 2 of 2 10/11/2022 7:46:34AM